

Gratitude & Acknowledgement

We begin this community of practice by acknowledging that we are meeting on Indigenous land. I am a settler, and I am grateful for the opportunity to meet and we thank all the generations of Indigenous peoples who have taken care of this land.

Recognition of the contributions and historic importance of Indigenous peoples must be clearly connected to our collective commitment to make the promise of Truth and Reconciliation real in our communities.

Please use the chat box to introduce yourself, which lands you are calling in from, and what questions you are bringing to today's call.



Today's Call

Agenda

- Welcome and acknowledgment
- 2022 BC Child Poverty Report Card
- Q&A
- TogetherBC Update Consultations
- Upcoming Learning Opportunities

Chat box: List topics you'd like to learn more about, speakers you'd like to hear from, and ways that you are able to contribute



Introductions














26TH ANNUAL REPORT CARD ON CANADA'S COMMITMENT TO END CHILD POVERTY BY 2000



26TH ANNUAL BC CHILD POVERTY REPORT CARD





In 2020, combined federal and provincial government transfers kept 153,630 B.C. children out of poverty.

visit www.firstcallbc.org to read the report card

WHAT ARE THE LESSONS FROM 2020?



2022 BC CHILD POVERTY REPORT CARD

- ✓ Government income supports work to reduce child poverty
- √ 116,500 poor BC children is still too many
- ✓ Inequities continue to raise the poverty risk of some groups of children
- ✓ The 2020 drop in the child poverty rate is likely to disappear unless we act on these lessons

FACT

One in Eight BC Children Living in Poverty

All-Ages, Child (0-17) and Young Children (0-5)
Poverty Rates, BC and Canada, CFLIM After Tax, 2020

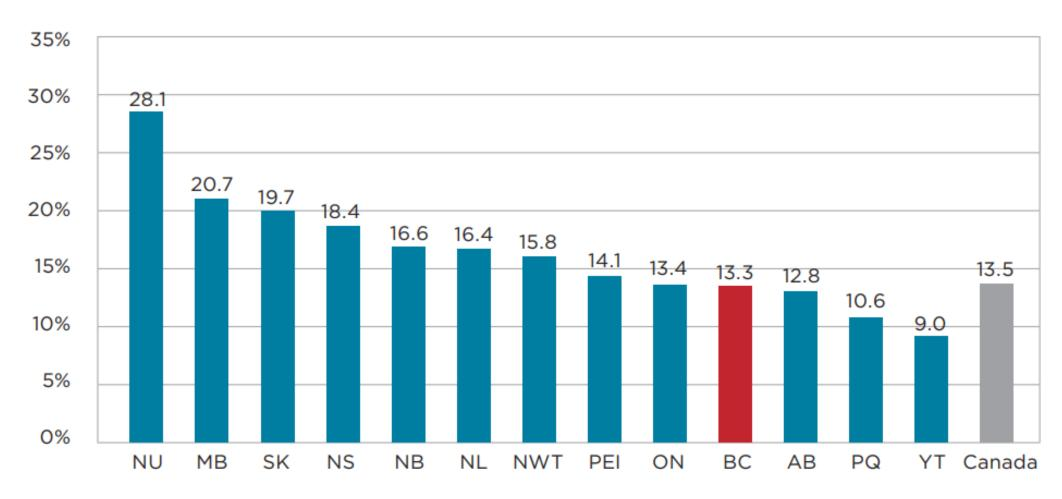
Young children (0-5 years) poverty rate	ВС	35,230 young children 13%
	Canada	327,550 young children 14.2%
Child	ВС	116,500 children 13.3%
(0-17 years) poverty rate	Canada	999,110 children 13.5%
All ages poverty rate	ВС	644,990 13.2%
	Canada	4,868,950 people 13.3%

Source: Statistics Canada. Table: 11-10-0018-01, 2020



One in Eight BC Children Living in Poverty

Child Poverty Rates, by Province/Territory, CFLIM After Tax, 2020



Source: Statistics Canada. Table: 11-10-0018-01, 2020

One in Eight BC Children Living in Poverty

Child (0-17-year-old) Poverty Rate, 59 BC First Nations Reserves, CFLIM-AT, 2020

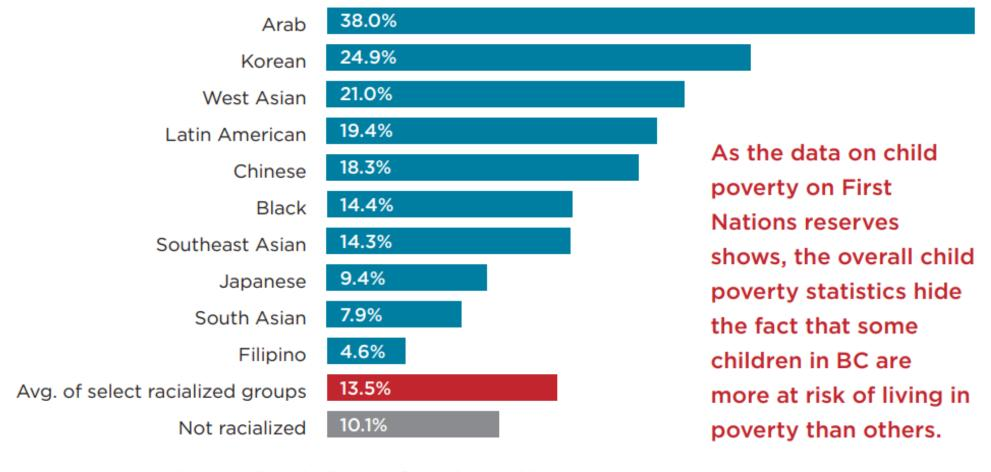


Source: Statistics Canada. Table I-13, Community Data Program, 2020



One in Eight BC Children Living in Poverty

BC Child (0-14) Poverty Rates (LIM-AT), Select Racialized Groups, 2020

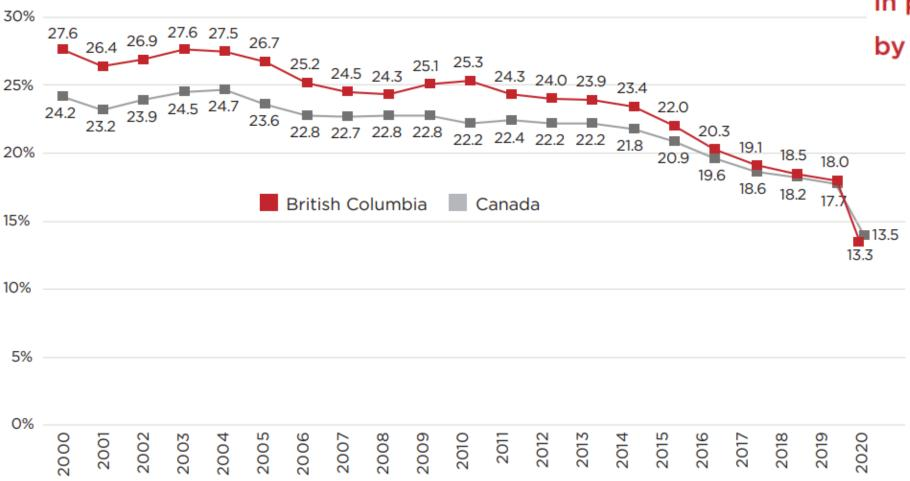


Source: Statistics Canada, Census of Population 2021

BC's Child Poverty Rates Over Time

Child Poverty Rates, Canada and British Columbia, CFLIM After Tax, 2000-2020

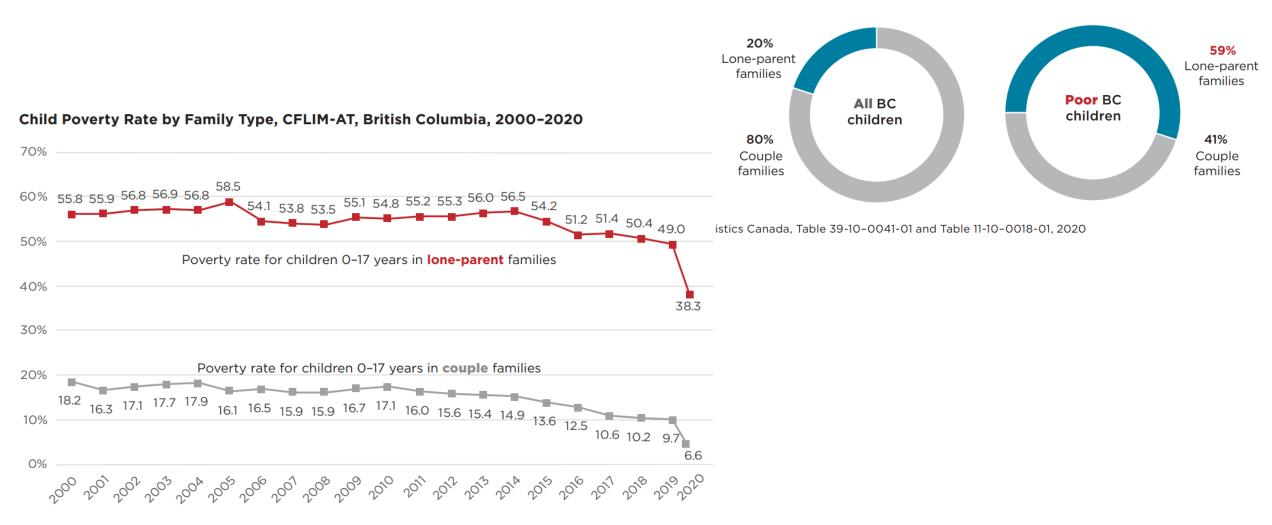
Source: Statistics Canada, Table: 11-10-0018-01



Between 2019 and 2020, the number of BC children living in poverty dropped by 40,060.

BC Child Poverty by Family Type

Proportion of BC Children 0-17 in Couple Families and Lone-Parent Families, 2020





BC Child Poverty by Family Type



WOMEN'S POVERTY

In BC in 2020, 80% of loneparent families were female-led. These families' median annual income was \$54,620, just 75% of the male lone-parent median income of \$72,460. For many lone mothers, the difficulty of finding affordable quality child care—so they can sustain employment-remains one of the most common obstacles that leaves them raising their children in poverty.

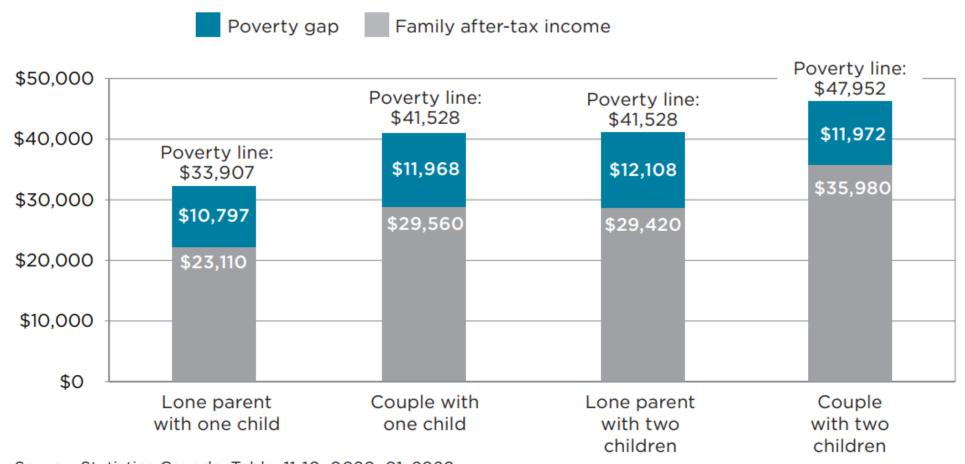
Source: Statistics Canada. Table 11-10-0011-01, 2020

PHOTO JAVIER SANCHEZ MINGORANCE / NOUNPROJECT



Depth of Family Poverty

DEPTH OF LOW INCOME FOR FAMILIES IN BRITISH COLUMBIA, 2020



THESE FAMILIES
WOULD HAVE HAD
TO EARN FROM
\$900 TO \$1,009
MORE PER
MONTH TO REACH
THE POVERTY
LINE.

Source: Statistics Canada. Table: 11-10-0020-01, 2020



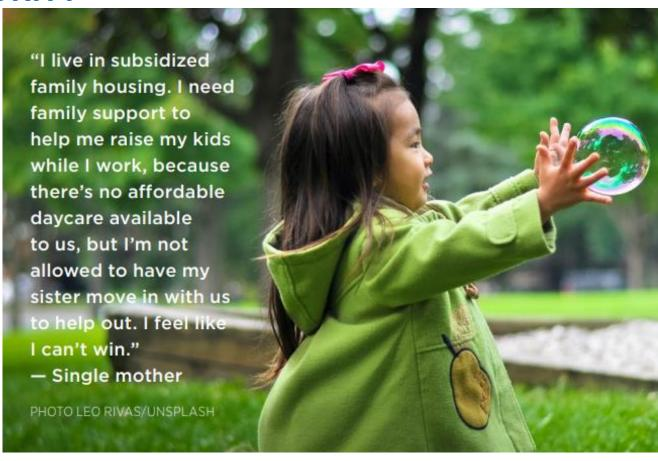
Depth of Family Poverty

IMPACT OF LIVING IN DEEP POVERTY: PAYING THE RENT AND FOOD INSECURITY



The gap between market rents for vacant units compared to occupied ones greatly widened between 2020 and 2022. In 2022, families faced an average asking rent that was 43% higher than that paid by a renter who already occupied a unit.

"I regularly buy only half of the items on my grocery list due to increasing food costs. It's quickly becoming impossible to make healthy choices."—Single mother






Child Poverty and Working Parents

Before-tax poverty line: \$42,930

LOW WAGES AND PRECARIOUS WORK

Income Gaps for Parents Working Full-Time, Full-Year at BC's Minimum Wage in 2020, Compared to LIM Before Tax, 2020







A lone
parent working
full time, full year
for minimum wage
in 2020 earned
only \$26,148.

Lone parent with one child

Actual minimum wage: \$26,148

Poverty gap: \$16,782

Couple family with two children

Actual minimum wage: \$52,296

Before-tax poverty line: \$60,712

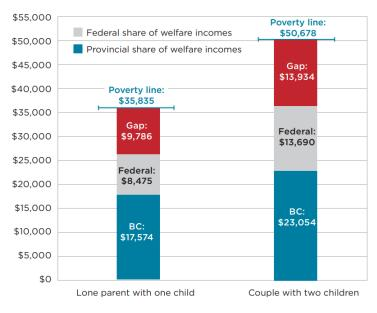
Poverty gap: \$8,416

Source: Statistics Canada. Table 11-10-0232-01 Low income measure (LIM) thresholds

FACT SHEET

Children in Families on Welfare

Federal and Provincial Shares of Welfare Incomes and Poverty Gaps by Family Type in BC, 2020

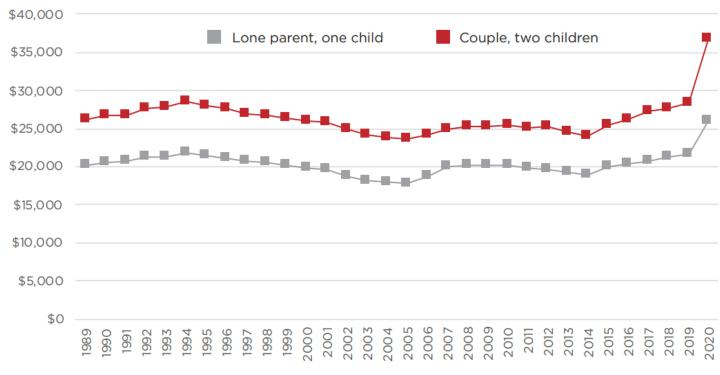


In 2020, a couple family on welfare with two children, had to get by on \$36,744.

That's \$13,934 below the poverty line.

Source: Jennefer Laidley and Mohy Tabbara, Welfare Incomes in Canada, 2020, December 2021, Maytree, maytree.com/wp-content/uploads/Welfare_in_Canada_2020.pdf

Welfare Incomes (Adjusted for Inflation, 2019 Constant Dollars), by Family Type, BC, 1989-2020



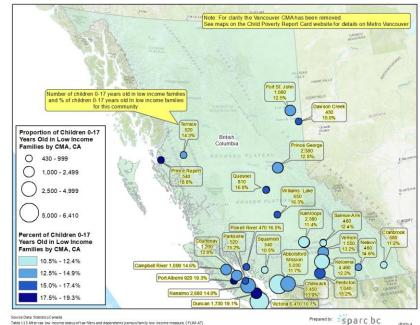
Source: Maytree, Welfare Incomes in Canada (2020).

FACT SHEET

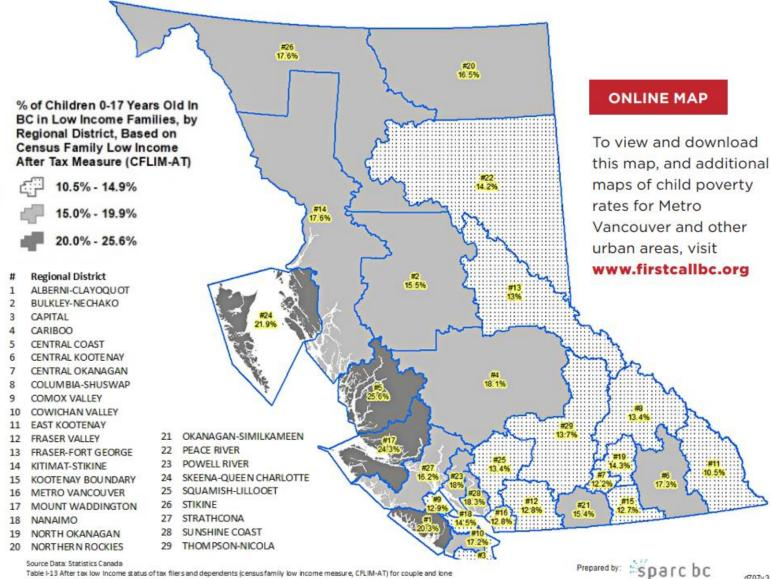
Table I-13 After-tax low income status of tax filers and dependent for couple and lone parent families by family composition, 2020



Children 0-17 Years Old in British Columbia in Low Income Families (Based on Census Family Low Income Measure After Tax - CFLIM) in 2020 by Census Metropolitan Area and Census Agglomeration Area (CMA,CA)



% of Children 0-17 Years Old in British Columbia in Low Income Families, by Regional District, Based on Census Family Low Income After Tax Measure (CFLIM-AT), 2020




parent families by family composition, 2019



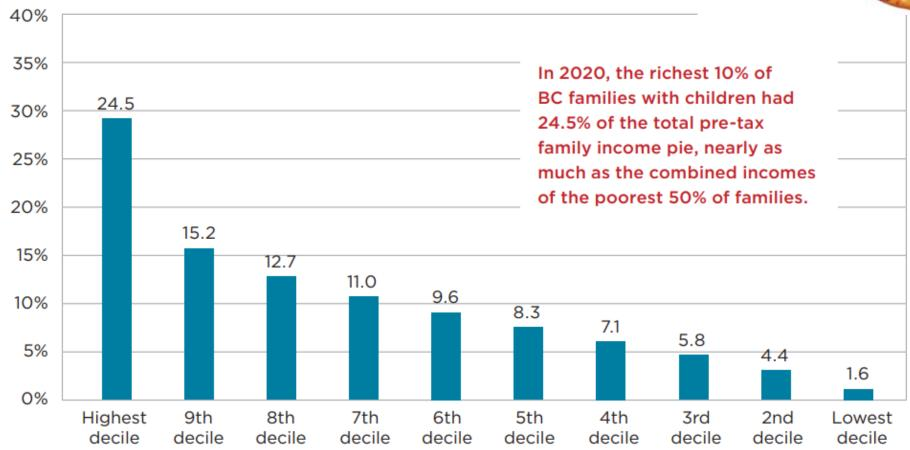
Growing Income Inequality

Richest half of BC families' share: 73%



Poorest half of BC families' share: 27%

BC Average Total Family Income Share, 2020



Source: Statistics Canada custom tabulation, data from T1 Family Files 2020



Importance of Government Help: Public Policy Matters

BC Child Poverty Rates (CFLIM-AT) With and Without Government Transfers, 2020

Child poverty rate without government transfers

Child poverty rate without pandemic benefits

Child poverty rate without CCB

19.6%

Child poverty rate after tax (with all govt transfers)

13.3%

153,630 BC children were kept out of poverty in 2020 thanks to government help





Impact of COVID-19 Benefits on Family Income

HOW MUCH DID RICHER AND POORER FAMILIES RECEIVE?

Median amount received, total COVID-19 benefits, by couples and single mothers with children (0-17), adjusted family after-tax income decile, BC, 2020

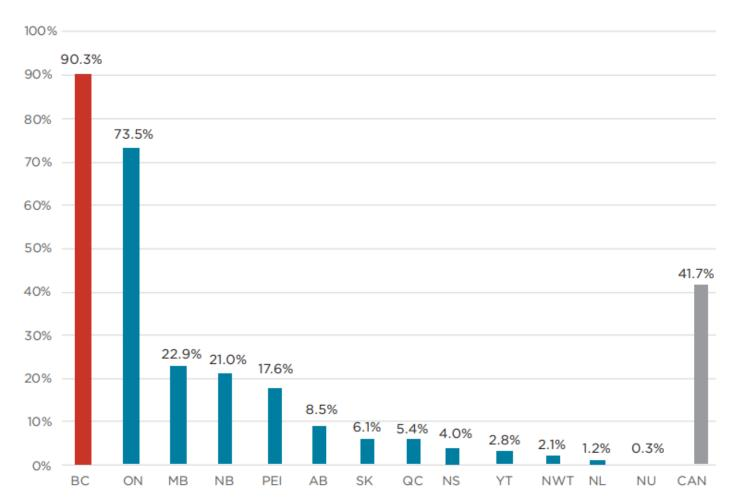
	Couple family with children (0-17)	Single mother family with children (0-17)
Total	4,400	2,760
Lowest decile	4,400	2,260
2nd decile	9,600	9,200
3rd decile	9,000	5,600
Highest decile	860	700



FACT SHEET

Impact of COVID-19 Benefits on Family Income

Percentage of families (in bottom half of adjusted family after-tax income) with children (0-17) receiving provincial/territorial COVID-19 benefits, by province/territory, 2020





British Columbia had the highest percentage of low-to-moderate income families receiving provincial/territorial COVID-19 benefits.

PHOTO MI PHAM/UNSPLASH

Source: Statistics Canada Census of Population 2021

Recommendations: What Needs to Happen

25 RECOMMENDATIONS FOR ALL LEVELS OF GOVERNMENT



TAX FAIRNESS AND INCOME SUPPORT

Minimum wages | Living wages | Welfare rates | Child benefits | El reform | Tax reform

TARGETED INITIATIVES FOR GROUPS OVER-REPRESENTED IN POVERTY DATA

Indigenous communities | Newcomers | Youth in/from care | Kinship caregivers

LOWER BARRIERS AND IMPROVE LIVES THROUGH UNIVERSAL PROGRAMS

Child care | Support for families raising children with disabilities |
Public health | Affordable housing | Public schools | Public transit | Digital access | Pharmacare



Read the full BC Child Poverty Report Card, support our calls to action, and subscribe to the The Child & Youth Advocate newsletter at: www.firstcallbc.org

Follow us on Twitter @FirstCallBC

Email us at info@firstcallbc.org

TogetherBC update

- Site: https://engage.gov.bc.ca/povertyreduction/
- When: March 1 April 14 2023
- How: Public Survey
 - **Virtual Townhalls**
 - **Submit Organization's Recommendations**
 - Host a small group session
- Next Steps Fall 2023 Summary of Engagement
- Result 2024 -2029 TogetherBC Strategy



Summit for Strength

Communities Ending Poverty Virtual National Gathering Co-Create a plan for Resiliency

April 25-27, 2023

Over 200 Learners across Canada will convene virtually to co-create a plan for resiliency that moves beyond ending poverty and toward economic mobility in ways that honour people, partnerships, and planet

Learn More & Register: https://events.tamarackcommunity.ca/summit-for-strength



Next Call

Notes and resources from this call will be sent out in a follow-up email.

Next BC CoP: May 16, 2023 – Local Governments and Accessibility Legislation

Send your ideas for topics and speakers to jill@tamarackcommunity.ca

